ProCAT P-20

The **NORCHEM ProCAT P-20** automatic liquid polymer system is designed to process up to 24 GPH of neat liquid polymer and deliver up to 20 GPM (1200 GPH) of a nominal 0.2 to 2.0% aqueous polymer solution. The P-20 system is modular in design consisting of a liquid polymer injection module and booster module assembly.

ProCAT P-20 LIQUID POLYMER SYSTEM SPECIFICATIONS:

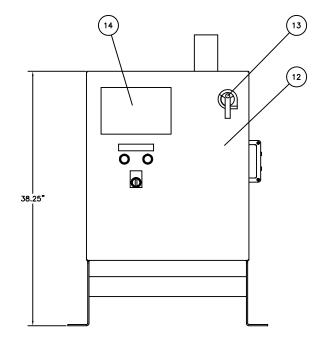
FRAME:	BASE: CONSTRUCTION:	28" W x 30" L x 42" H 304 STAINLESS STEEL
PANEL:	ENCLOSURE:	NEMA 4X
INJECTION MODULE:	PUMP: DRIVE: MOTOR: CAPACITY:	ROTARY-GEAR-TYPE, 316 STAINLESS STEEL POSITIVE TORQUE TRANSMISSION, 5:1 GEAR REDUCED ½ HP, 1725 RPM, TENV, WASHDOWN DUTY NEAT POLYMER FLOWRATE: 4 TO 24 GPH (96 TO 576 GPD)
BOOSTER MODULE:	PUMP: DRIVE: MOTOR: DISCHARGE:	CENTRIFUGAL-TYPE, STAINLESS STEEL, CHEMICAL SERVICE CLOSE-COUPLED, DIRECT 3 HP, 3450 RPM, TEFC, WASHDOWN DUTY 20 GPM, 15 – 20 PSI BOOST TO INLET WATER PRESSURE
SOLUTION OUTPUT:	PRIMARY FLOW: SECONDARY FLOW: TOTAL FLOW:	20 GPM (1200 GPH) NONE, 20 GPM (1200 GPH)
CONCENTRATION:	SOLUTION:	PRIMARY: 0.2 TO 2.0%, VOLUME ON VOLUME TOTAL: 0.2 TO 2.0%, VOLUME ON VOLUME
CONTROLS:	CONTROLLER: WATER: POLYMER (OPTIONAL): LIQUID LEVEL:	NORCHEM FLOW PROPORTIONAL CONTROLLER LOW WATER FLOW ALARM AND FAILSAFE, MANUAL RESET LOW POLYMER FLOW ALARM AND FAILSAFE, MANUAL RESET CONDUCTIVITY-TYPE, 3-ROD STAINLESS STEEL PROBE ASSEMBLY
UTILITIES:	ELECTRICAL: WATER:	460 VAC, 3 PHASE, 60 HERTZ, 15 AMP 20 GPM @ 50 PSI, CLEAN SOURCE

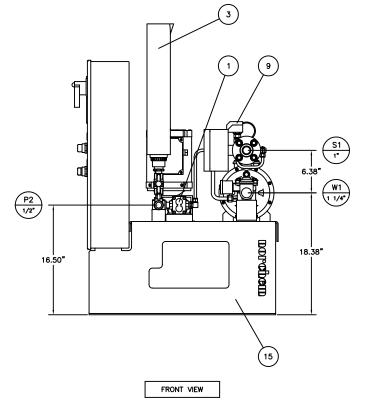
ENGINEERING SPECIFICATIONS:

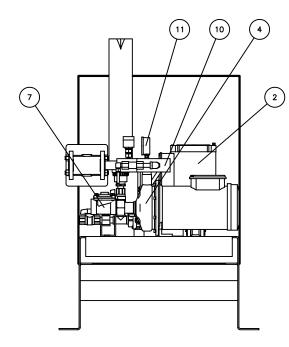
The **ProCAT Model P-20** shall be provided to rapidly dilute, activate and feed emulsion, dispersion, and solution polymers at 20 GPM of polymer solution at concentrations to 2%. The system shall contain a four-step, controlledenergy hydraulic circuit that instantaneously dilutes and blends the polymer to its most effective state for use in the process. The unit shall be designed with full pressure-controlled, inline-inversion capability and shall not be limited by a minimum retention time restriction. The polymer system shall be capable of providing a 15 to 20 PSI pressure boost and shall not rely on available inlet water pressure to discharge the polymer solution product. The system shall be modular in design and shall consist of a polymer injection module, booster module, premix manifold, inlet water solenoid valve, primary inlet water flow meter, and mixing pressure gauge. The ProCAT P-20 shall include a digital controller with LED displays for primary, secondary and total water flow, polymer concentration set point, selectable flow units (mL, liters, gallons, SPM, SPH) readout, percent polymer pump output display, automatic concentration ratio control, auto pump calibration, water alarm, optional polymer alarm. Controller shall be rated NEMA 4 with a membrane keypad and display.



INC.







	PROCAT POLYMER PROCESSING SYSTEM COMPONENT REFERENCE DETAILS			
ITEM	DESCRIPTION	PART NUMBER		
1	POLYMER INJECTION PUMP .60 GPM @ 360 RPM	ECO		
2	POLYMER INJECTION PUMP MOTOR/DRIVE 1/2 HP @ 460 VAC	RELIANCE		
3	2000 mL CALIBRATION ASSEMBLY	NORCHEM		
4	BOOSTER MODULE PUMP 30 GPM @ 50 PSI	EBARA		
5	BOOSTER MODULE PUMP MOTOR 3 HP @ 460 VAC	FRANKLIN		
6	DILUTION WATER MAGNETIC FLOWMETER	SPARLING		
7	DILUTION WATER SOLENOID VALVE	ASCO		
8	POLYMER INJECTION CHECK VALVE 10 PSI	PARKER		
9	LOW POLYMER FLOW SWITCH (OPTIONAL)	IFM EFECTOR		
10	PREMIX MANIFOLD	NORCHEM		
11	MIXING PRESSURE GAUGE 100 PSI	TEL-TRU		
12	SYSTEM CONTROL PANEL	NORCHEM		
13	600 VAC POWER DISCONNECT	CUTLER-HAMMER		
14	FLOW PORPORTIONAL CONTROLLER	NORCHEM		
15	304SS SUPPORT BASE	NORCHEM		

LEFT SIDE VIEW

NOZZLE CONNECTIONS

RIGHT SIDE VIEW

 P2
 NEAT POLYMER INLET

 1/2"
 1/2" FNPT

 W1
 DILUTION WATER INLET

 1 1/4"
 NEAT

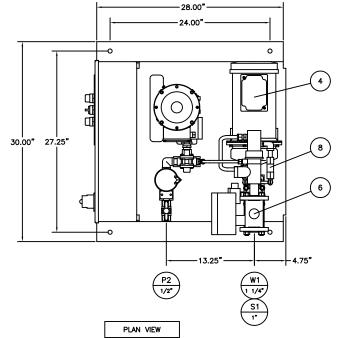
 S1
 POLYMER SOLUTION DISCHARGE

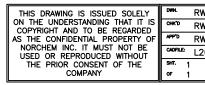
 1"
 FNPT

ELECTRICAL ENCLOSURE NOT SHOWN IN PLAN VIEW FOR DRAWING CLARITY ELECTRICAL CONDUITS NOT SHOWN

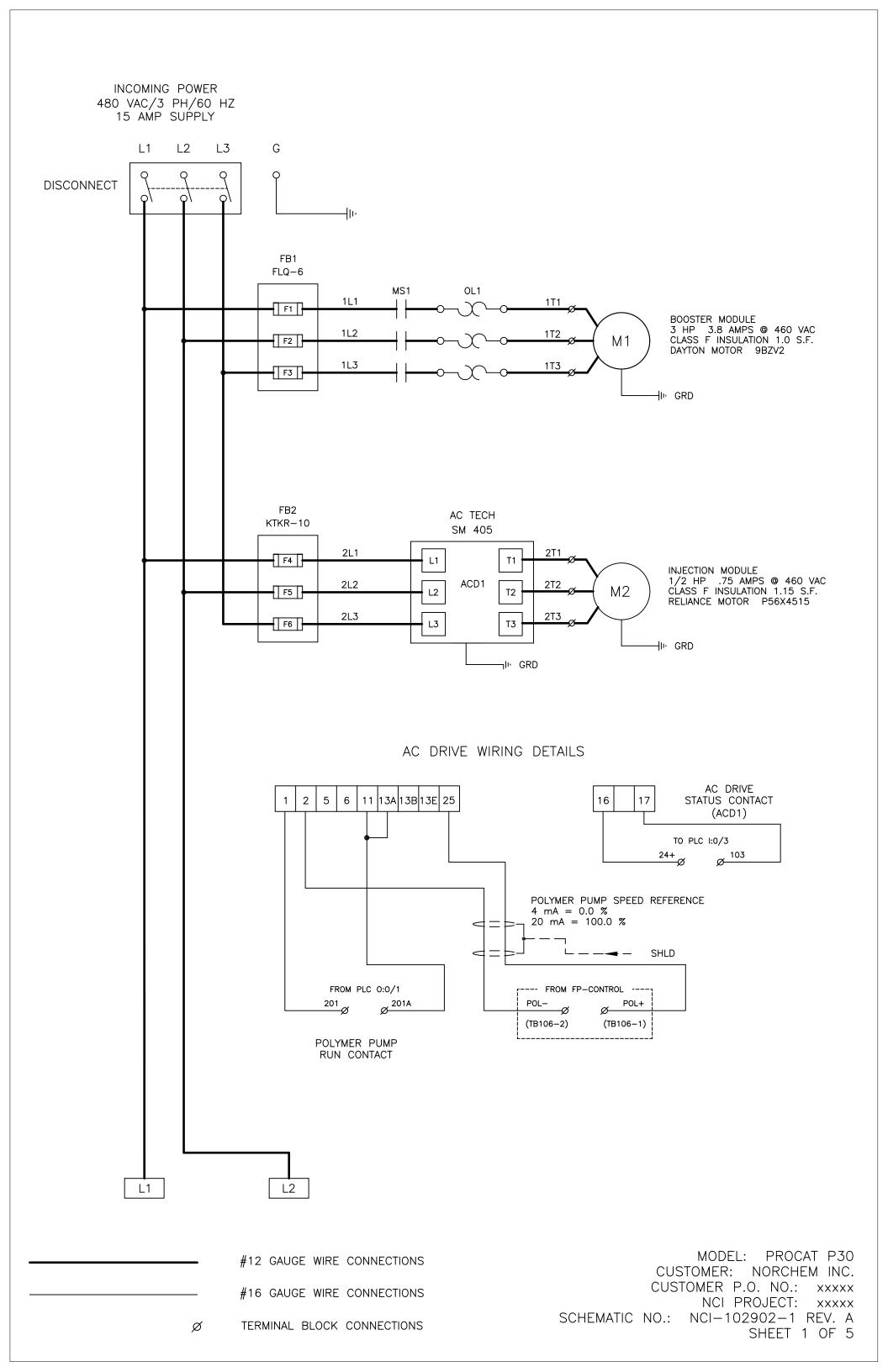
ALL DIMENSIONS +/- 1/4" CHANGES IN LAYOUT OR DIMENSIONING MAY VARY DUE TO MODIFICATIONS AND/OR DESIGN UPGRADE

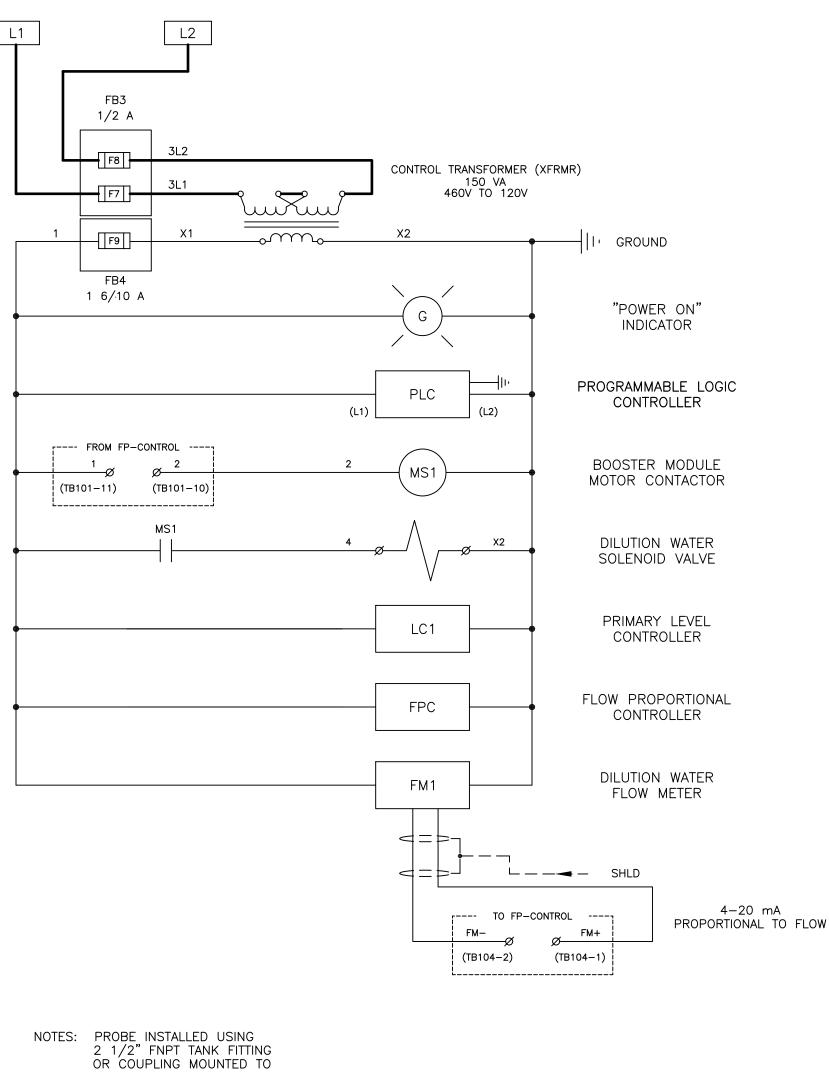
ESTIMATED EQUIPMENT WEIGHT: 850 LBS.



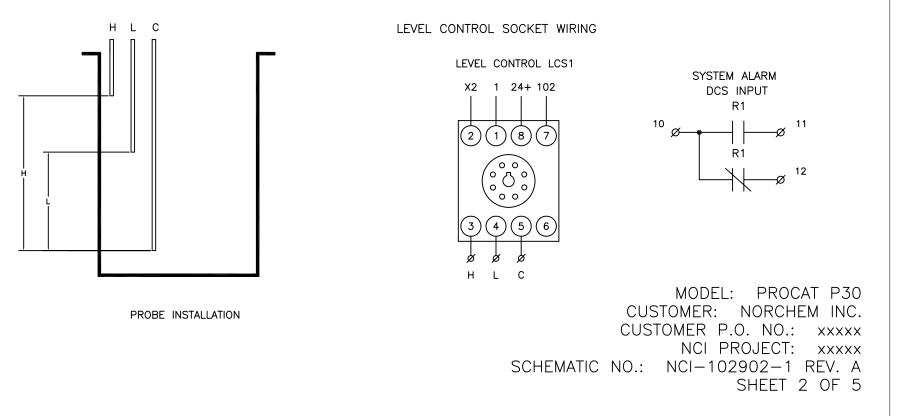


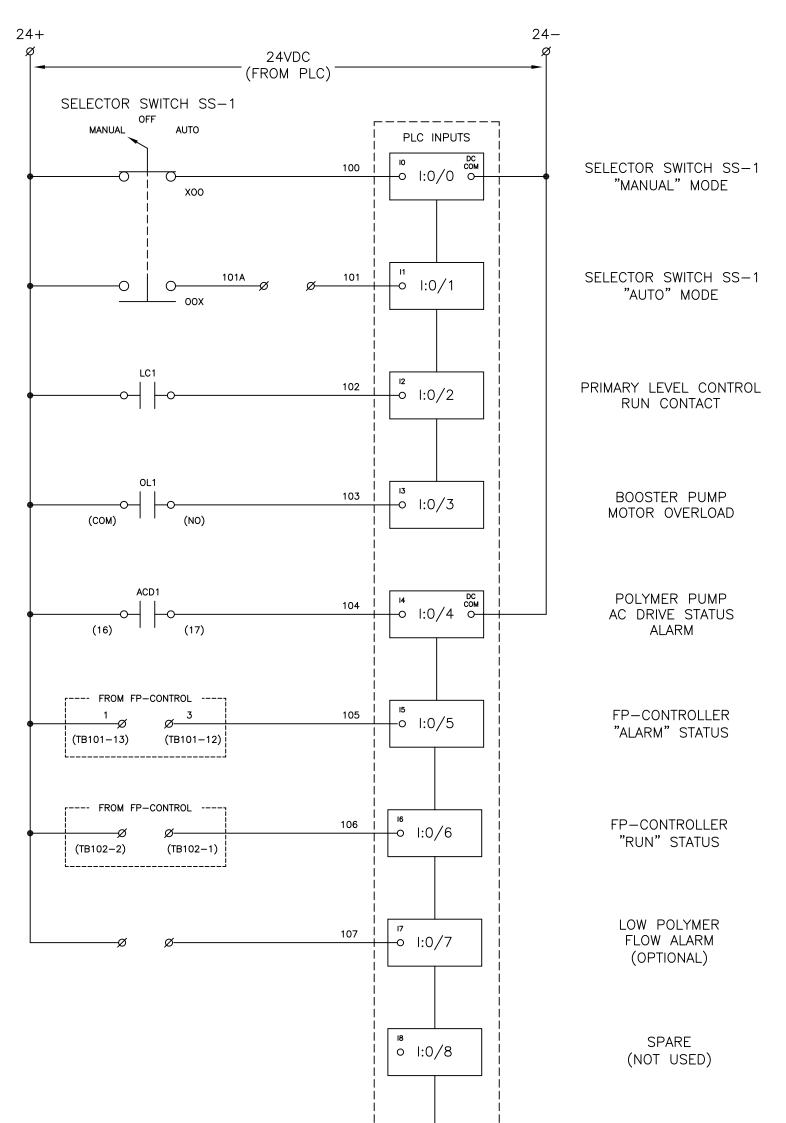
			NORCHEM INC. NORCHEM MORENA, IL 60448				
		A FOR INFORMATION ONLY			11-30-00		
		SYM. REVISIONS		DATE			
		CUSTOM	NORCHEM INC. MOKENA, IL 60448				
WI WI		DESCRIP	DESCRIPTION PROCAT POLYMER PROCESSING SYSTEM EQUIPMENT PLAN AND ELEVATION DETAILS				
W		CONTRA	л				
20	03_ASSBY_2D						
	scale NONE	PROJECT		DRAWING NUMBER	NCI-020603-1		A





OR COUPLING MOUNTED TO TANK COVER OR BRACKET ON SIDE WALL OF TANK (SUPPLIED BY CUSTOMER)

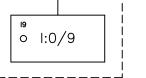


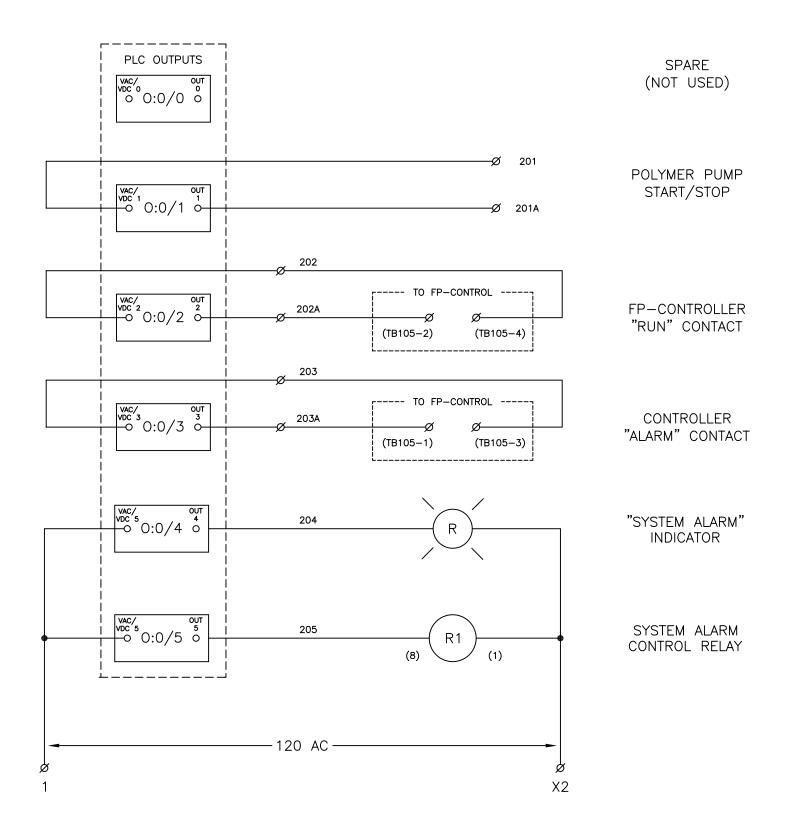


MODEL: PROCAT P30 CUSTOMER: NORCHEM INC. CUSTOMER P.O. NO.: XXXXX NCI PROJECT: XXXXX SCHEMATIC NO.: NCI-102902-1 REV. A SHEET 3 OF 5

SPARE


(NOT USED)

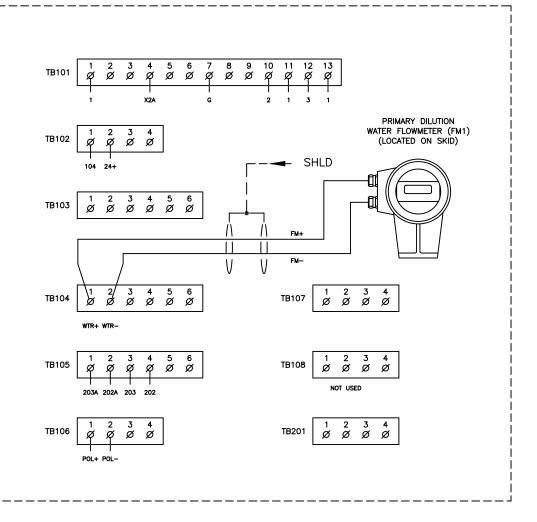




MODEL: PROCAT P30 CUSTOMER: NORCHEM INC. CUSTOMER P.O. NO.: XXXXX NCI PROJECT: XXXXX SCHEMATIC NO.: NCI-102902-1 REV. A SHEET 4 OF 5







TB1 L1

TB2

1T1

1T2

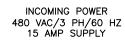
1T3

G 2T1

2T2

2T3 G

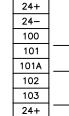




BOOSTER MODULE MOTOR (M1) PROVIDED BY NORCHEM

POLYMER INJECTION MOTOR (M2) PROVIDED BY NORCHEM

FP-CONTROLLER CONTACTOR START CONTACT FP-CONTROLLER ALARM OUTPUT DILUTION WATER SOLENOID VALVE



104

105

TB5

201

201A 202

202A 203

203A

TB4

REMOTE "START/STOP" STATUS DCS OUTPUT

FP-CONTROLLER "RUN" STATUS



FP-CONTROLLER "RUN" CONTACT

FP-CONTROLLER "ALARM" CONTACT

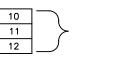




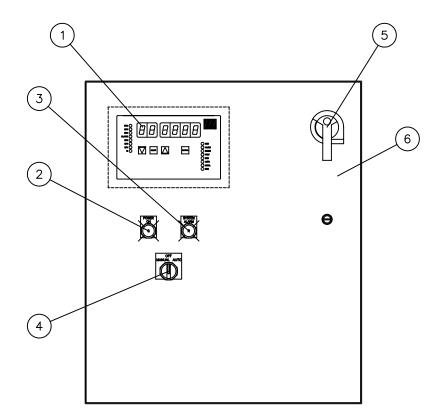
LEVEL PROBE CONNECTIONS

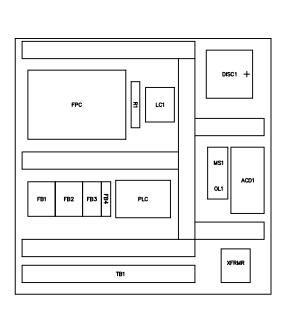
SYSTEM ALARM DCS INPUT

MODEL: PROCAT P30 CUSTOMER: NORCHEM INC. CUSTOMER P.O. NO .: XXXXX NCI PROJECT: XXXXX SCHEMATIC NO .: NCI-102902-1 REV. A SHEET 5 OF 5



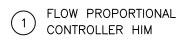
TB7





SUBPANEL COMPONENT LISTING					
ITEM	DESCRIPTION	PART NO.			
DISC1	INCOMING POWER DISCONNECT w/OPERATOR	ALLEN-BRADLEY OR EQUAL			
MS1	STARTER - BOOSTER PUMP MOTOR	ALLEN-BRADLEY			
OL1	OVERLOAD - BOOSTER PUMP MOTOR	ALLEN-BRADLEY			
FB1	FUSE BLOCK - BOOSTER PUMP MOTOR	BUSSMAN OR EQUAL			
FB2	FUSE BLOCK – AC DRIVE	BUSSMAN OR EQUAL			
FB3	FB3 – XFRMR PRIMARY	BUSMMAN OR EQUAL			
FB4	FUSE BLOCK – XFRMR SECONDARY	BUSSMAN OR EQUAL			
ACD1	AC DRIVE - POLYMER PUMP	AC TECH			
PLC	SECONDARY LEVEL CONTROLLER (11 PIN SOCKET)	ALLEN-BRADLEY 1761-L10BWA			
XFRMR	CONTROL TRANSFORMER 150 VA	MICRON OR EQUAL			
FPC	FLOW PROPORTIONAL CONTROLLER	NORCHEM			
R1	ALARM CONTROL RELAY	ALLEN-BRADLEY			
LC1	PRIMARY LEVEL CONTROLLER WARRICK				
TB1	FLOW PROPORTIONAL CONTROLLER	ALLEN-BRADLEY			

OPERATOR AND DISPLAY LISTING



2 "POWER ON" INDICATOR

(3) "SYSTEM ALARM" INDICATOR 4 SELECTOR SWITCH MANUAL-OFF-AUTO

5 SYSTEM PANEL DISCONNECT 600 VOLTS/30 AMPS

6 NEMA 4X 304SS ENCLOSURE

THIS DRAWING IS ISSUED SOLELY	DWN.	RWD	
ON THE UNDERSTANDING THAT IT IS COPYRIGHT AND TO BE REGARDED	CHK,D	RWD	
AS THE CONFIDENTIAL PROPERTY OF	APP'D	RWD	
NORCHEM INC. IT MUST NOT BE USED OR REPRODUCED WITHOUT	CADFILE	PRO	CAT_CTL_SPE
THE PRIOR CONSENT OF THE	SHT.	1	scale NONF
COMPANY	OF	1	NONE

		NORCHEM	8910	CHEM w. 192nd s na, illinois	TREET		
	A FOR INFORMATION ONLY					10-29	-02
	SYM.	REVISIO	NS			DATE	
	CUSTOM	NORCHEM INC. MOKENA, IL 60448	USA				
	DESCRIP	™ NORCHEM L-SERIES CONTROL PANEL & S	•				
EC	CONTRAC	т					
	PROJECT	_	DRAWING NUMBER	NCI-102	902–2A		rev A

PIPING & INTRUMENT

ProCAT P-30

PROCAT_PID1

LEGEND

DEVICES

- HV-1POLYMER SUPPLY SHUTOFF HAND VALVEHV-2CALIBRATION ASSEMBLY ISOLATION HAND VALVE
- CAL-1 CALIBRATION CYLINDER
- PI-101 MIXING PRESSURE GAUGE
- M-101 BOOSTER PUMP MOTOR
- M-102 POLYMER INJECTION PUMP MOTOR
- SOV-101 DILUTION WATER INLET SOLENOID VALVE
- FT-101 DILUTION WATER FLOW TRANSMITTER 0-35 GPM (4-20 mA)

CONTROLS

- SS-101 SELECTOR SWITCH "MANUAL-OFF-AUTO
- LC-101 PRIMARY LEVEL CONTROLLER
- FPC-101 FLOW PROPORTIONAL CONTROLLER (NORCHEM)

INDICATORS

PWR-101 "POWER ON" INDICATOR STA-101 "SYSTEM ALARM" INDICATOR

DCS INTERFACE

- S101 REMOTE "STOP/START" DCS OUTPUT (AUTO MODE ONLY)
- R101 "SYSTEM ALARM" DCS INPUT (FORM-C RELAY)
- L101 DILUTION WATER FLOW 4-20 mA DCS INPUT (0-35 GPM)
- L102 POLYMER PUMP SPEED 4-20 mA DCS INPUT (0-100%)

