POWDERCAT NP-4150

The **NORCHEM POWDERCAT MODEL NP-4150** automatic dry polymer system is designed to process 600 to 3000 lbs/day of dry polymer at 0.1 to 0.5 % solution concentrations. The NP-4150 system is modular in design consisting of polymer wetting module, control panel, volumetric feeder and booster assembly.

POWDERCAT MODEL NP-4150 DRY POLYMER SYSTEM SPECIFICATIONS

FRAME: BASE: 36" W x 50" L x 38" H

CONSTRUCTION: 304SS BASE

DRY FEEDER: TYPE: VOLUMETRIC w/FLEXLINER AGITATION, 0.0 TO 15.0 CU/FT HR

DRIVE / MOTOR: 1/2 HP AC DRIVE, 1/2 HP, 0-160 RPM TENV MOTOR

PROCESS MODULE: PPM: STAINLESS STEEL UPPER / LOWER HOUSING, ROTOR AND DRIVE

MOTOR RATING: STAINLESS STEEL HERMETICALLY SEALED CHEMICAL SERVICE 1 1/2 HP, 3450 RPM, STAINLESS STEEL ROTOR AND HOUSING

SYSTEM CAPACITY: WETTING RATE: 0 TO 15.0 LBS/MIN

DRY LBS/DAY: 600 LBS @ 0.1% / 3000 LBS @ 0.5% SOLUTION CONCENTRATION

PRIMARY FILL: 150 GPM SECONDARY FILL: NONE TOTAL FILL RATE: 150 GPM

PANEL/CONTROLS: NEMA 12: ALLEN-BRADLEY 1500 PLC, CONTACTORS, SWITCHES, RELAYS;

CONDUCTIVITY LEVEL CONTROL, WATER PRESSURE SWITCH

UTILITIES: ELECTRICAL: 480/3/60 60 AMP

WATER: 50 – 100 PSI, 200 GPM CLEAN SOURCE

OPTIONS: PANEL: NEMA 4X, PANELVIEW INTERFACE, LOCAL/REMOTE STATIONS

LEVEL: ANALOG 4-20 mA, NON-CONTACT LEVEL CONTROLLERS STORAGE: 1.0 THRU 10.0 CU/FT EXTENTION HOPPERS, DUSTLESS BAG

LOADERS, FBIC INTERFACE HOPPER W/ IRIS VALVE, BAG FRAME

LOW POLYMER: CAPACITANCE SENSOR WITH SS HOPPER PROBE

Dry capacities are based on a polymer hydration time of 50 minutes. This processing model achieves 24 cycles within a 24-hour period. Increased mix times will decrease daily capacities. Factors affecting polymer solubility (mix time) are water temperature, molecular weight/charge and particle rheology.

ENGINEERING SPECIFICATIONS:

POWDERCAT Model NP-4150 shall be provided to meter, dynamically wet and transfer dry form polymer using a motorized disperser capable of processing 0-15 lbs/min of dry polymer and transferring the mixture at 150 gpm to an agitated mix tank. The NP-4150 shall be modular in design consisting of a volumetric feeder, motorized polymer processing module, secondary motive dilution header, inlet water valve and pressure sensor all of which is integrally mounted to a stainless steel frame. The volumetric polymer feeder shall be modular in design with a stainless steel exterior frame and a mechanically agitated flex liner. The system shall be designed to feed and transfer polymer/polymer mixture without the use of reserve pumps or pneumatic blowers. The polymer-processing module shall consist of an all stainless steel housing with an upper and lower flow chamber. The lower chamber shall contain a hermetically sealed stainless steel motor and housing assembly designed for chemical duty service. The upper chamber shall contain a flow divider, weir and induced air scrubber to contain small polymer dust particles. The polymer shall fall directly into the center of the rotor for rapid dispersion and wetting. No pre-wetting of the polymer is permitted. At no time shall the rotor become hydraulically enveloped. The control panel shall include a programmable logic controller, contactors for all motors, agitators and transfer devices, circuit breakers, phase loss monitors, motor drives, relays, timers and level control circuits necessary for the proper operation of the system.

NORCHEM

PLAN & ELEVATION

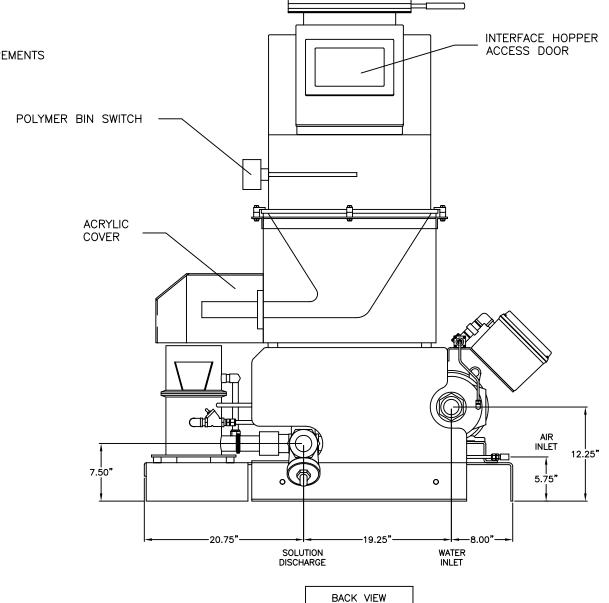
POWDERCAT SERIES NP-4000

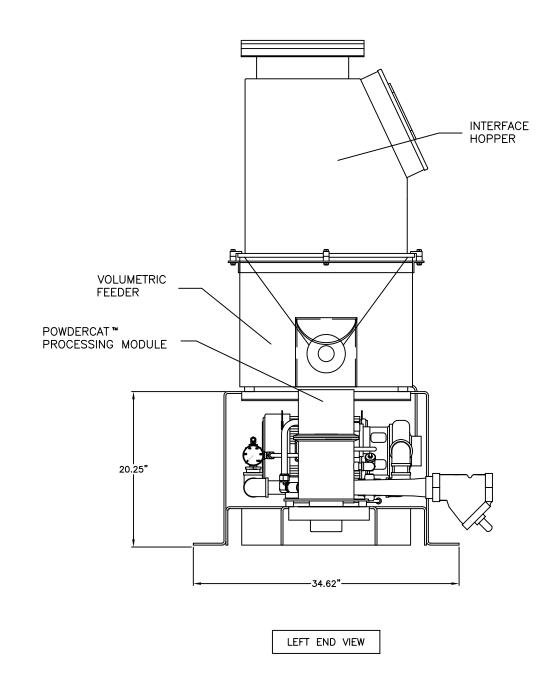
NP4000_SPEC_A

ELECTRICAL CONDUITS NOT SHOWN

ALL DIMENSIONS +/- 1/4"
CHANGES IN LAYOUT OR DIMENSIONING MAY
VARY DUE TO MODIFICATIONS AND/OR
DESIGN UPGRADE

EXTENSION HOPPER ORIENTATION CAN BE ROTATED 90 DEGREE INCREMENTS





NORCHEM

PLAN & ELEVATION

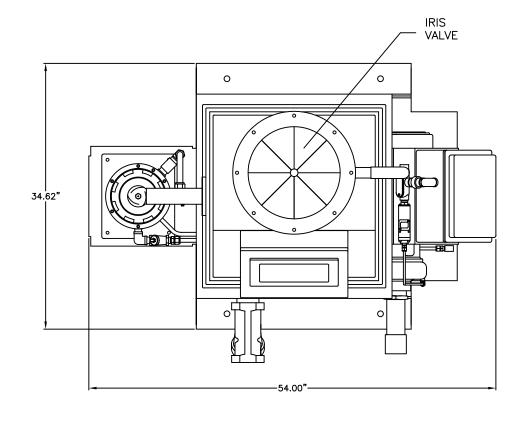
POWDERCAT SERIES NP-4000

NP4000_SPEC_B

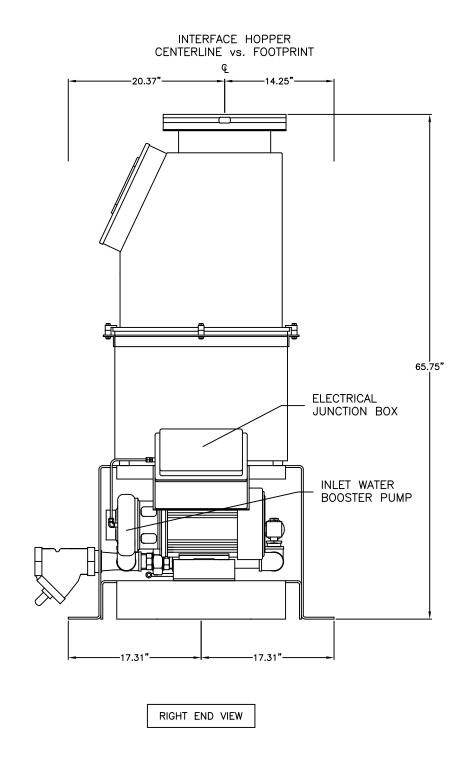
ELECTRICAL CONDUITS NOT SHOWN

ALL DIMENSIONS +/- 1/4"
CHANGES IN LAYOUT OR DIMENSIONING MAY
VARY DUE TO MODIFICATIONS AND/OR
DESIGN UPGRADE

EXTENSION HOPPER ORIENTATION CAN BE ROTATED 90 DEGREE INCREMENTS



TOP VIEW



NORCHEM

INC.

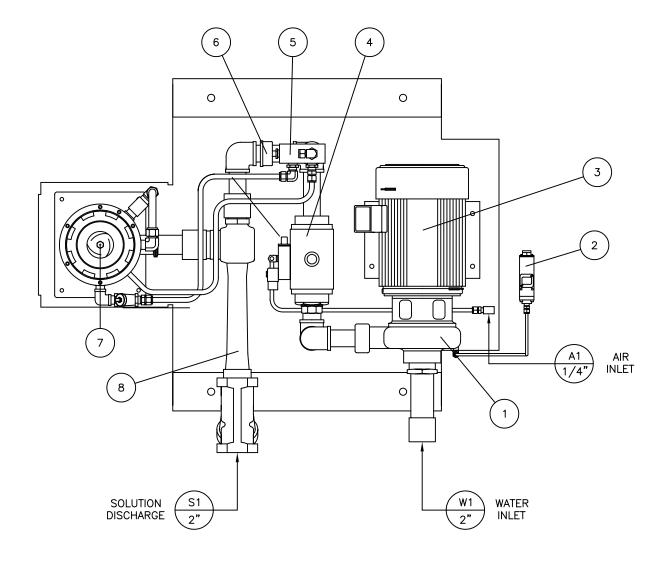
PLAN & ELEVATION

POWDERCAT SERIES NP-4000

NP4000_SPEC_C

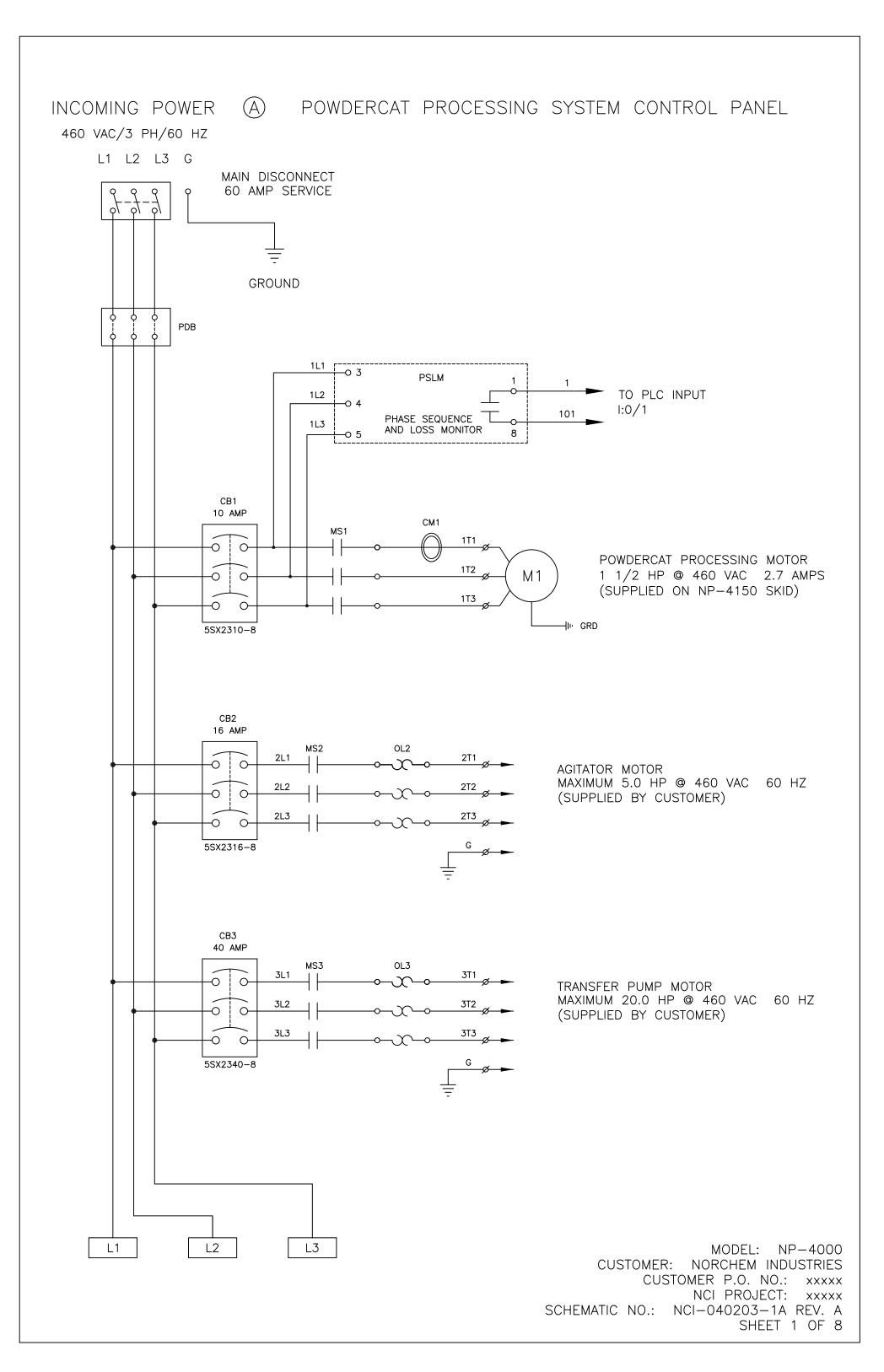
ELECTRICAL CONDUITS NOT SHOWN

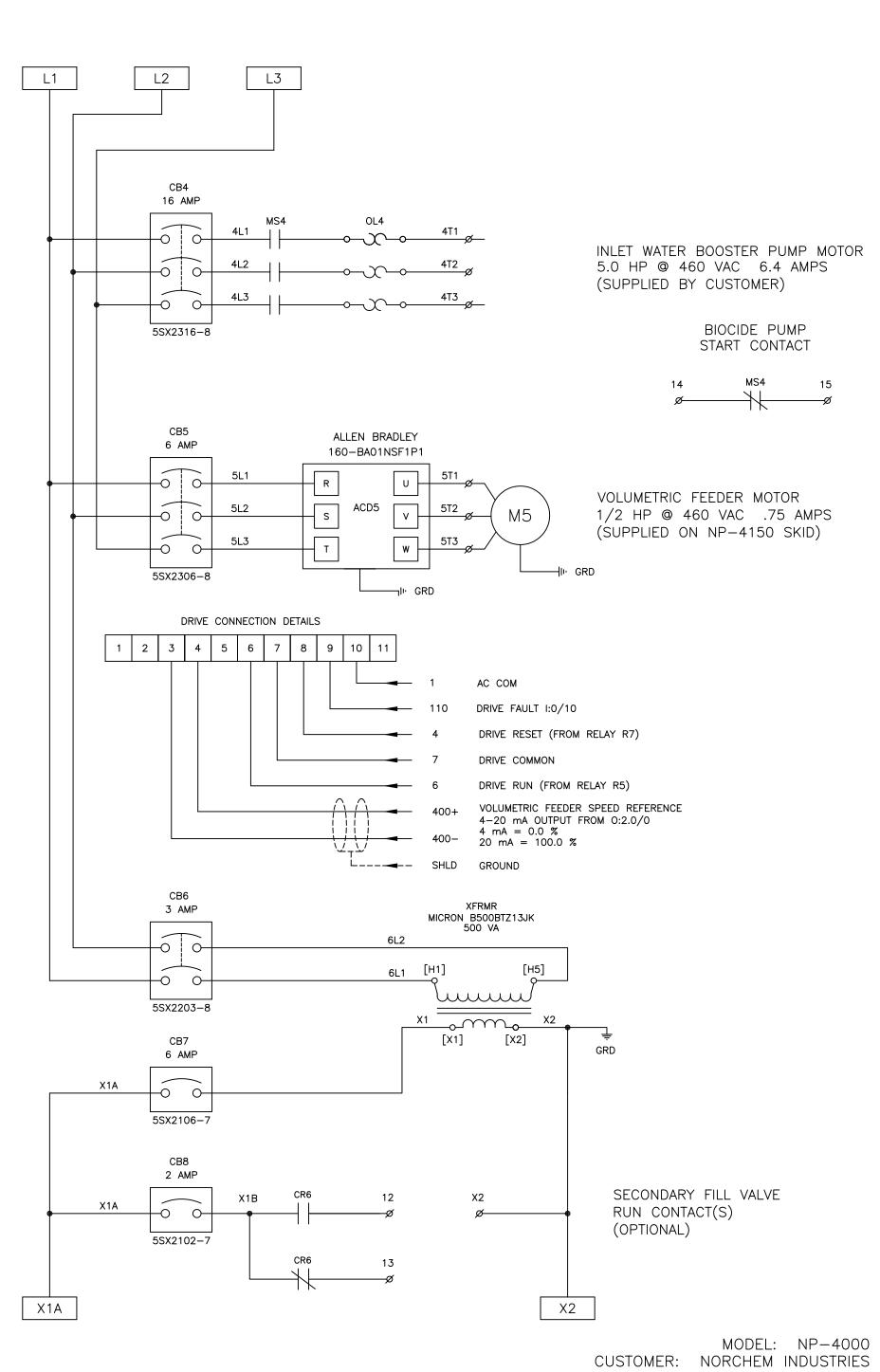
ALL DIMENSIONS +/- 1/4"
CHANGES IN LAYOUT OR DIMENSIONING MAY
VARY DUE TO MODIFICATIONS AND/OR
DESIGN UPGRADE



- INLET WATER
 BOOSTER PUMP
- 2 LOW WATER PRESSURE ALARM
- 3 INLET WATER PUMP MOTOR
- 4 INLET WATER VALVE
- 5 PPM WATER
 DISTRIBUTION MANIFOLD
- 6 PPM WATER PRESSURE GAUGE
- 7 POWDERCAT ™ PROCESSING MODULE
- 8 SECONDARY WATER MOTIVE HEADER

HYDRAULIC DETAIL

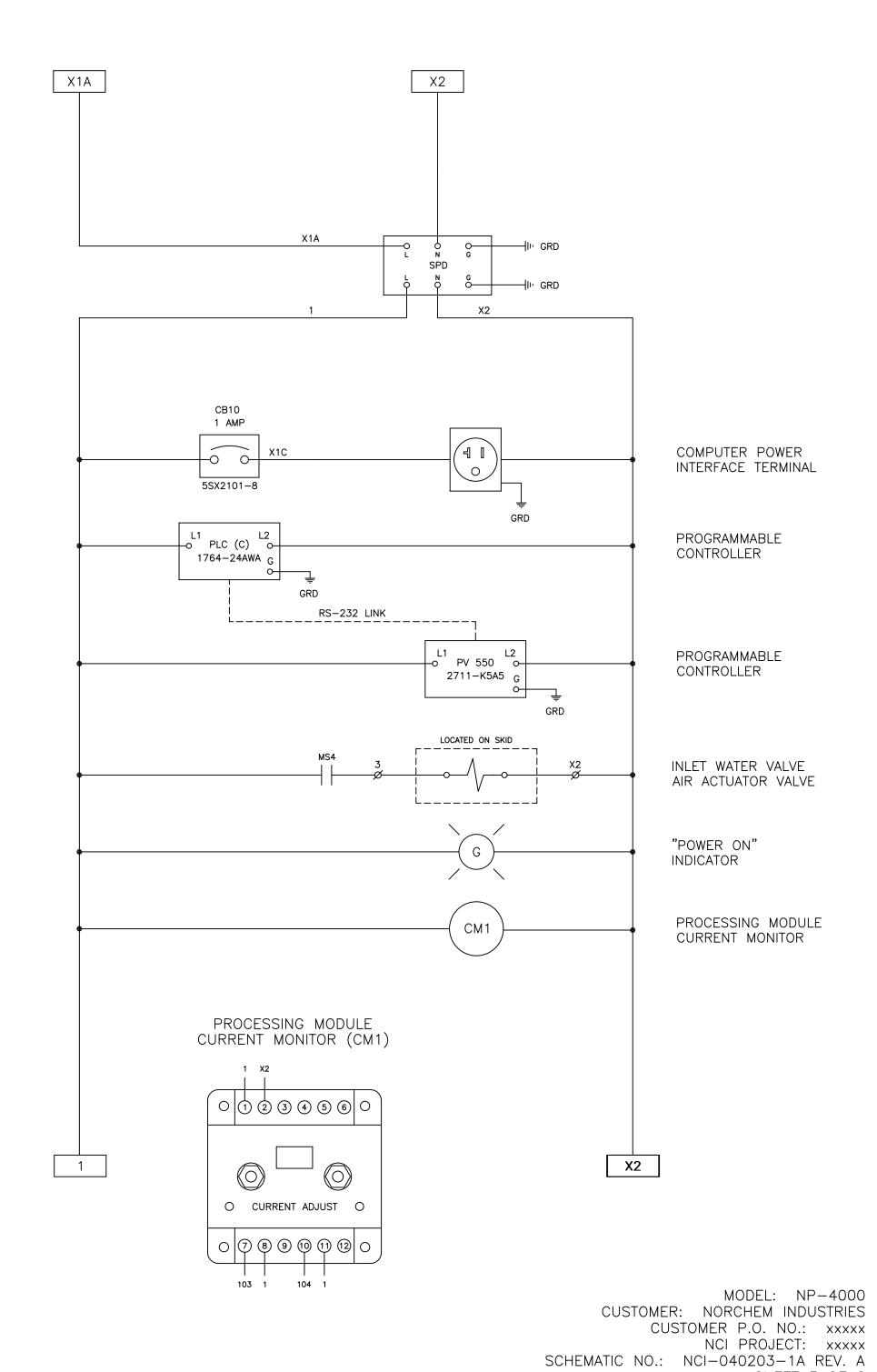




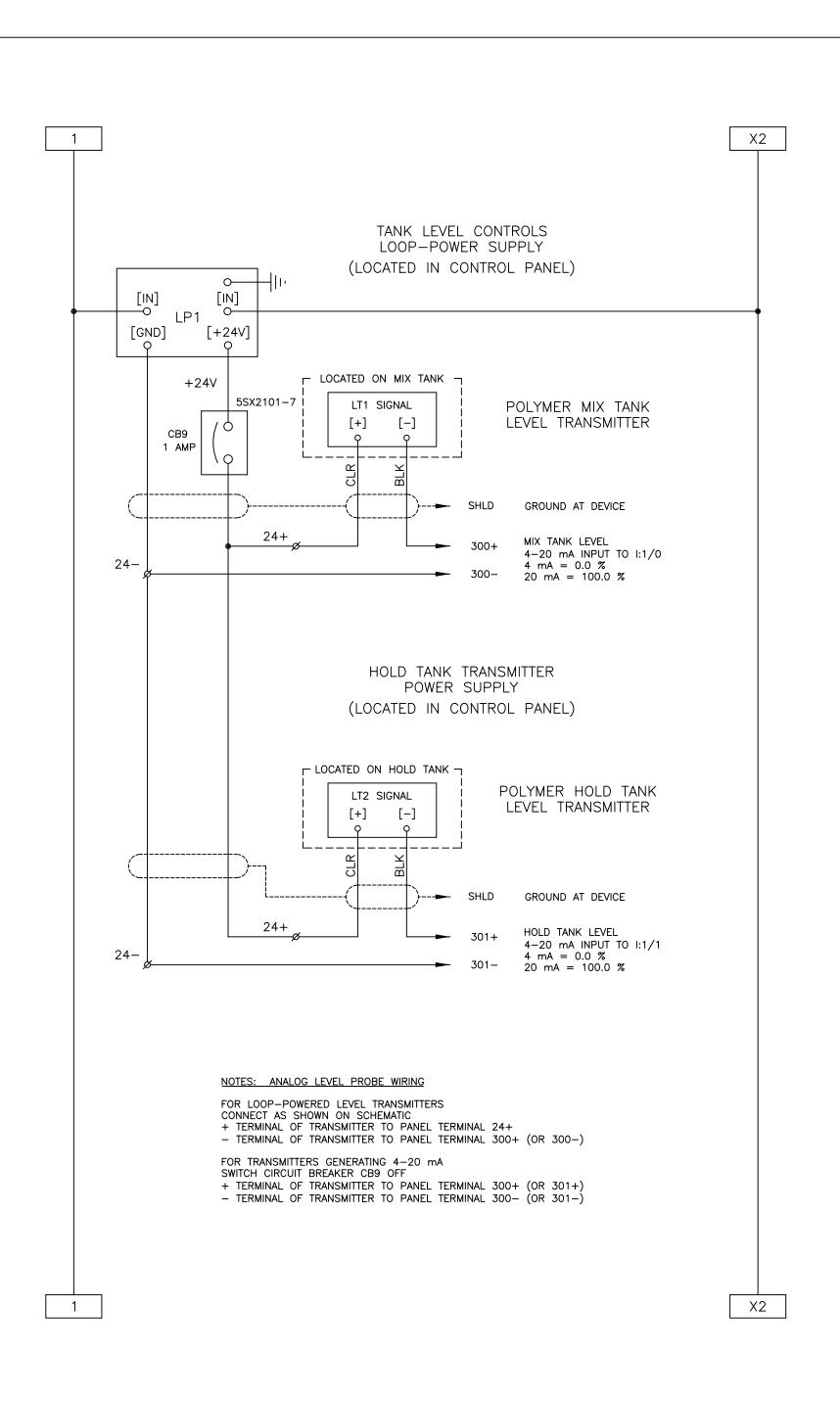
CUSTOMER P.O. NO.: xxxxx

NCI PROJECT: xxxxx

SCHEMATIC NO.: NCI-040203-1A REV. A SHEET 2 OF 8



SHEET 3 OF 8



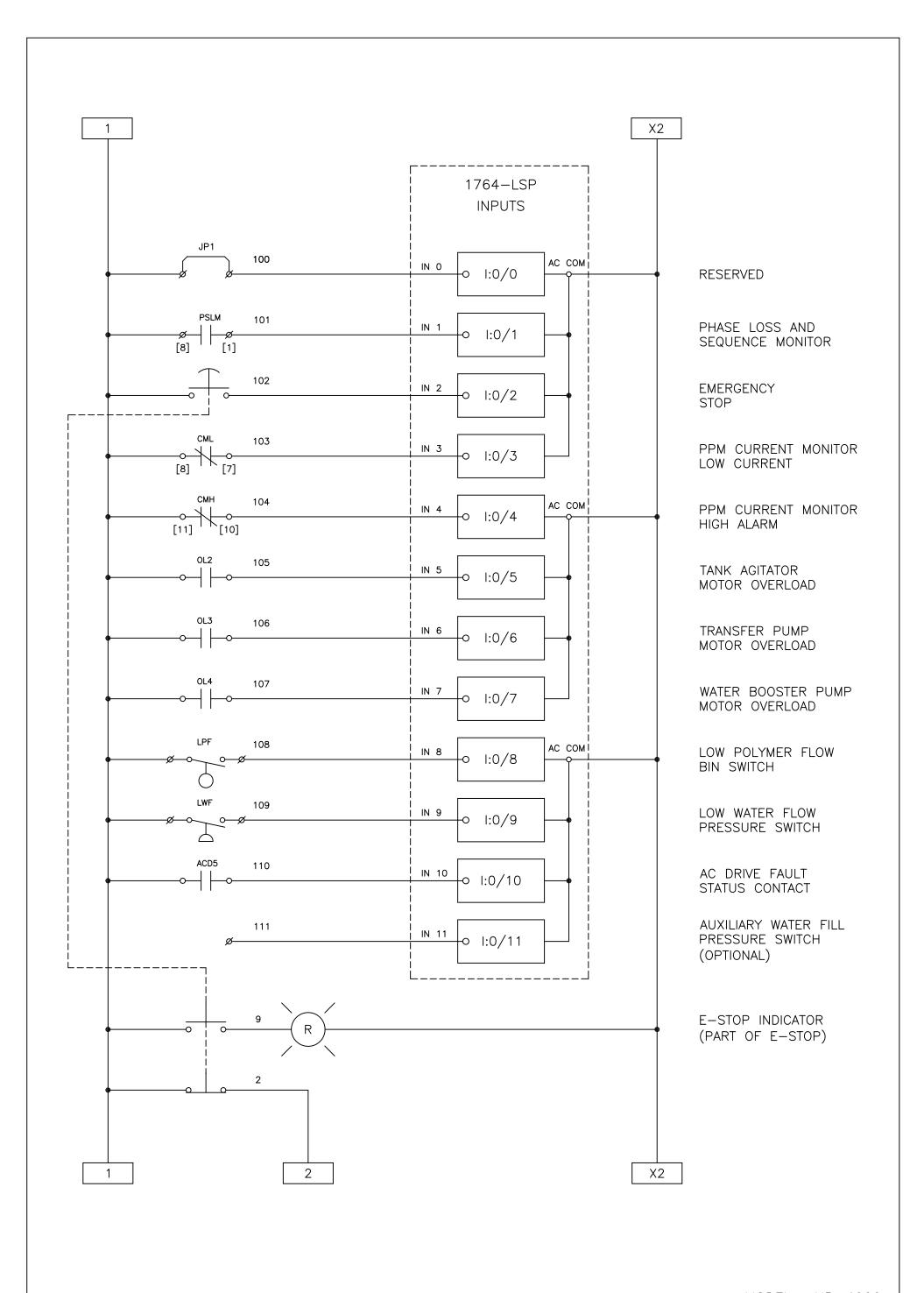
MODEL: NP-4000

CUSTOMER: NORCHEM INDUSTRIES CUSTOMER P.O. NO.: xxxxx

NCI PROJECT: xxxxx

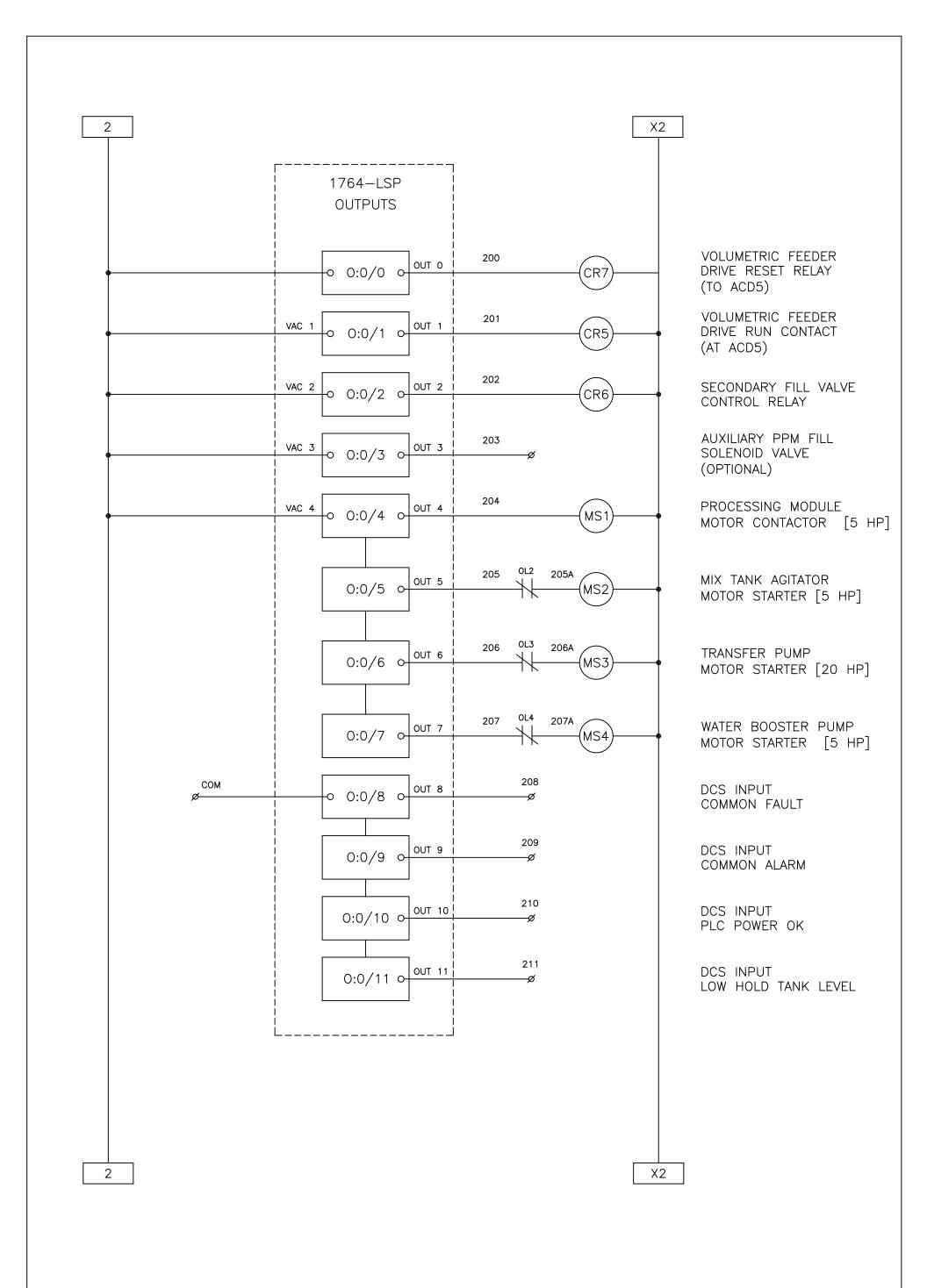
SCHEMATIC NO.: NCI-040203-1A REV. A

SHEET 4 OF 8



MODEL: NP-4000 CUSTOMER: NORCHEM INDUSTRIES

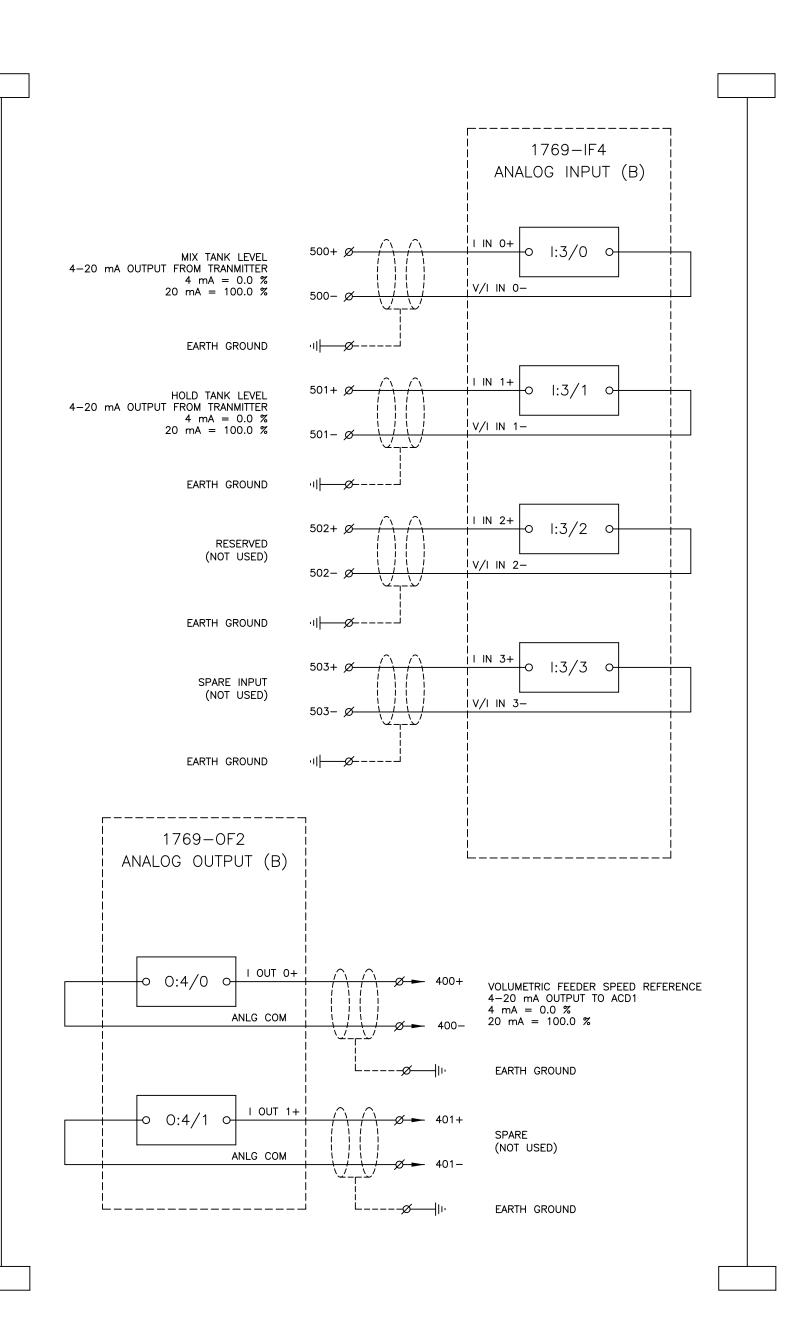
CUSTOMER P.O. NO.: xxxxx NCI PROJECT: xxxxx SCHEMATIC NO.: NCI-040203-1A REV. A SHEET 5 OF 8



MODEL: NP-4000

CUSTOMER: NORCHEM INDUSTRIES CUSTOMER P.O. NO.: xxxxx NCI PROJECT: xxxxx SCHEMATIC NO.: NCI-040203-1A REV. A

SHEET 6 OF 8

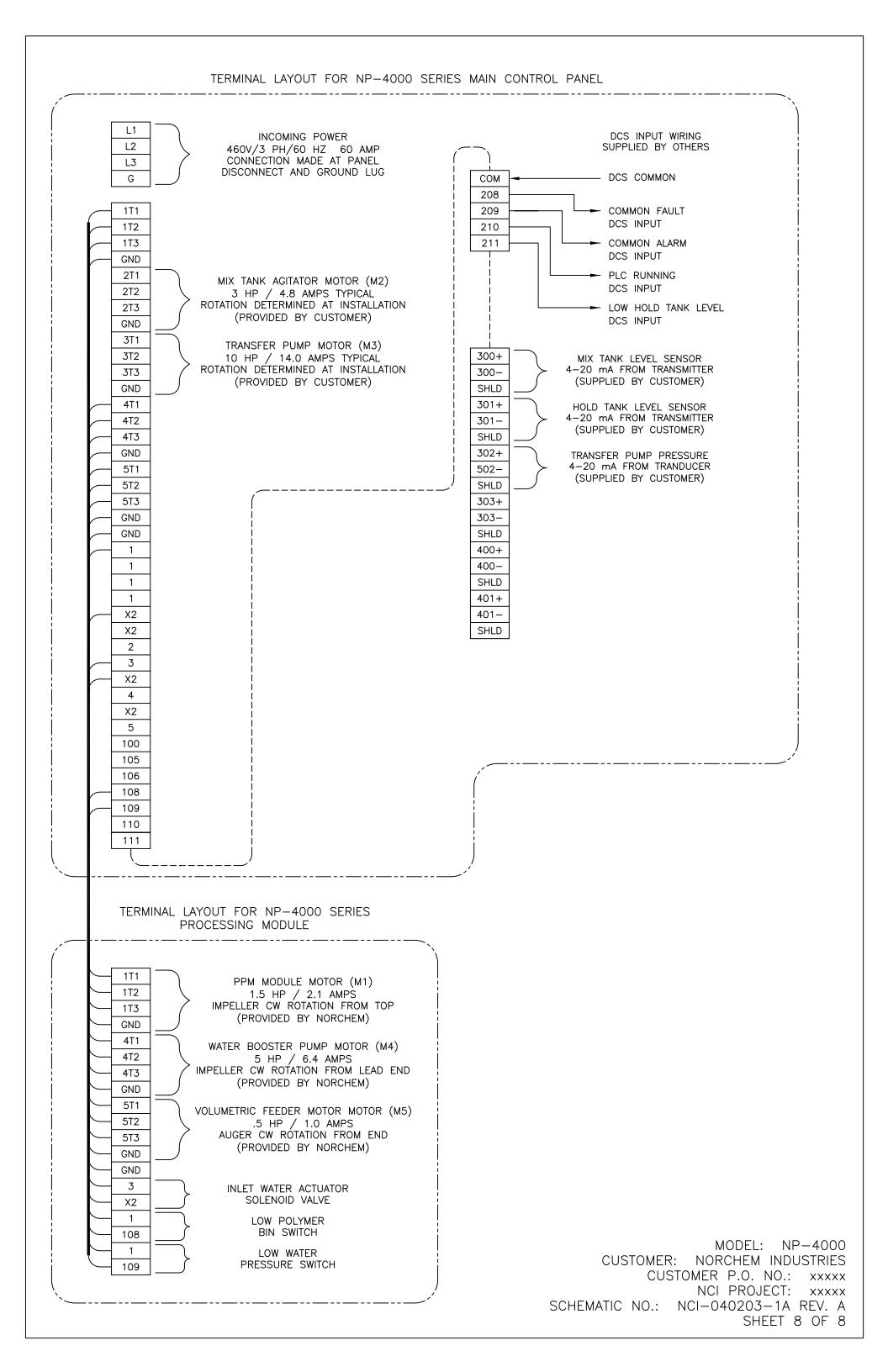


MODEL: NP-4000 CUSTOMER: NORCHEM INDUSTRIES

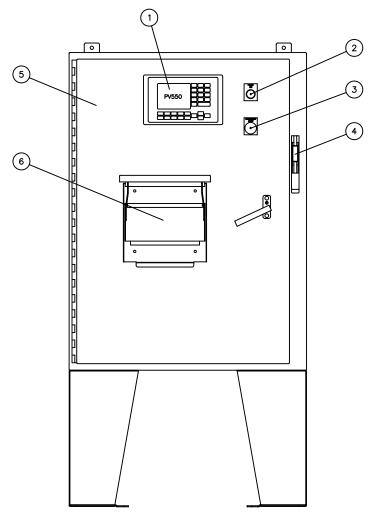
CUSTOMER P.O. NO.: xxxxx

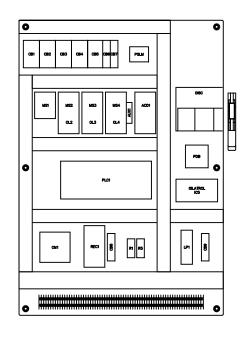
NCI PROJECT: xxxxx SCHEMATIC NO.: NCI-040203-1A REV. A

SHEET 7 OF 8



		REVISIONS		
ZONE	REV	DESCRIPTION	DATE	APPROVED





SUBPANEL LAYOUT

	NORCHEM NP-4150 SERIES DRY POLYMER S CONTROL PANEL FACE & SUBPANEL LAYOUT	SYSTEM	
ITEM	DESCRIPTION	DESCRIPTION	
MS1	PROCESSING MODULE CONTACTOR	100-C09D10	
MS2	MIX TANK AGITATOR MOTOR STARTER	100-C16D10	
MS3	TRANSFER PUMP MOTOR STARTER	100-C23D10	
MS4	WATER BOOSTER PUMP MOTOR STARTER	100-C16D10	
OL2	MIX TANK AGITATOR MOTOR OVERLOAD	193-EA2FB	
OL3	TRANSFER PUMP MOTOR OVERLOAD	193-EA2GB	
OL4	WATER BOOSTER PUMP MOTOR OVERLOAD	193-EA2FB	
CB1	CIRCUIT BREAKER - PROCESSING MODULE	SIEMENS 5SX2110-8	
CB2	CIRCUIT BREAKER - MIX TANK AGITATOR	SIEMENS 5SX2310-8	
CB3	CIRCUIT BREAKER - TRANSFER PUMP	SIEMENS 5SX2320-8	
CB4	CIRCUIT BREAKER - BOOSTER PUMP	SIEMENS 5SX2310-8	
CB5	CIRCUIT BREAKER - SECONDARY DISCONNECT	SIEMENS 5SX2201-8	
CB6	CIRCUIT BREAKER - VOLUMETRIC FEEDER	SIEMENS 5SX2110-8	
CB7	CIRCUIT BREAKER - CONTROL LOGIC	SIEMENS 5SX2106-8	
CB8	CIRCUIT BREAKER - 115V COMPUTER RECEPTACLE	SIEMENS 5SX2101-7	
CB9	CIRCUIT BREAKER - MIX TANK LEVEL 24 VDC	SIEMENS 5SX2101-7	
SPD	SURGE PROTECTION DEVICE	ISOLATROL IC+105	
PSLM	PHASE SEQUENCE & LOSS MONITOR	DIV SLA-440-ASA	
PDB	POWER DISTRIBUTION BLOCK	A-B 1492-PD3141	
CM1	PROCESSING MODULE CURRENT MONITOR	CBA-120-ALE-5	
ACD1	VOLUMETRIC FEED AC DRIVE	A-B 160-BA01NSF1P1	
R1	AUXILIARY FILL CONTROL RELAY	A-B 700-HK32A1	
R5	VOLUMETRIC FEED DRIVE RESET RELAY	A-B 700-HK32A1	
LP1	MIX TANK LEVEL CONTROLLER POWER SUPPLY	SCP30S24B-DN	
PLC1	PROGRAMMABLE LOGIC CONTROLLER	MICROLOGIX 1500	
PV550	PANELVIEW 550 OPERATOR TERMINAL	A-B 2711-K5A5	
CABLE	PLC TO PANELVIEW CABLE	A-B 1761-CBL-PM02	
DISC	SYSTEM DISCONNECT 60 AMP	A-B 1494V-DS60	
TB1	INTERFACE TERMINAL BLOCKS	A-B 1492-W10 SERIES	
LT1	GREEN LIGHT LENS	A-B 800EP-PL3	
LT1	LIGHT ASSEMBLY WITH NAME TAG	A-B 800E-3DL5	
LT1	LIGHT BULB	A-B 800E-N130	
AUX1	AUXILIARY CONTACT BLOCK	A-B 100-SA10	
REC1	RECEPTACLE - 115V COMPUTER POWER	PHOENIX 5600461	
PB1	EMERGENCY STOP PUSHBUTTON WITH NAME TAG	A-B 800H-FRXTQ10RA	

DOOR LAYOUT

(NORCHEM CUSTOM 42" x 31" x 12" ENCLOSURE)

NEMA 12

OPERATOR AND DISPLAY LISTING

- OPERATOR INTERFACE
- 2 "POWER ON" INDICATOR
- 3 "EMERGENCY STOP" PUSHBUTTON
- 4 SYSTEM PANEL DISCONNECT 600 VOLTS/60 AMPS
- 5 CONTROL PANEL ENCLOSURE RATED NEMA 12 W/PAINT
- 6 PROGRAMMER COMPUTER TABLE

THIS DRAWING IS ISSUED SOLELY
ON THE UNDERSTANDING THAT IT IS
COPYRIGHT AND TO BE REGARDED
AS THE CONFIDENTIAL PROPERTY OF
NORCHEM INC. IT MUST NOT BE
USED OR REPRODUCED WITHOUT
THE PRIOR CONSENT OF THE
COMPANY

A CONTROL PANEL LAYOUT 04-XX-03
SYM. REVISIONS DATE

NORCHEM INC. 8910 W. 192nd STREET

> REV A

MOKENA, IL 60448

NORCHEM NP-4150 DRY POLYMER SYSTEM CONTROL PANEL & SUBPANEL LAYOUT

CONTINUET

I

PROJECT
NUMBER

SPEC

DRAWING
NUMBER

NCI-04XX03-2

NORCHEM INDUSTRIES

4