

The **NORCHEM AnCAT Model 054D-108SD** automatic liquid polymer system is designed to process up to 4.5 GPH of a neat liquid polymer and deliver 0.5 to 8.0 GPM (30 to 480 GPH) of a nominal 0.1 to 2.0% aqueous polymer solution. The 054D-108SD system is modular in design consisting of a liquid polymer injection module and booster module assembly.

AnCAT MODEL 054D-108SD LIQUID POLYMER SYSTEM SPECIFICATIONS

| FRAME: | BASE: CONSTRUCTION: | 24" W x 24" L x 24" H 304SS BASE |
|-------------------|---|---|
| INJECTION MODULE: | PUMP: DRIVE: CAPACITY: | DIAPHRAGM-TYPE, HIGH VISCOSITY ENCAPSULATED SOLENOID PULSE DRIVE NEAT POLYMER FLOWRATE 0 – 4.5 GPH (108 GPD) |
| BOOSTER MODULE: | PUMP: DRIVE: MOTOR: DISCHARGE: | CENTRIFUGAL-TYPE, CAST IRON, MODIFIED FOR POLYMERS CLOSE-COUPLED .75 HP, 3450 RPM, CONTINUOUS DUTY, ODP 10 – 60 PSI 0.5 – 8.0 GPM |
| SOLUTION OUTPUT: | PRIMARY FLOW: SECONDARY FLOW: TOTAL FLOW: | 0.5 – 4.0 GPM (240 GPH) 0.0 – 4.0 GPM (240 GPH) 0.5 – 8.0 GPM (480 GPH) |
| CONCENTRATION: | SOLUTION: | PRIMARY 0.2 – 2.0% VOLUME ON VOLUME TOTAL 0.1 – 1.0% VOLUME ON VOLUME |
| UTILITIES: | ELECTRICAL: WATER: | 120/1/60 20 AMPS 40 – 100 PSI 25 GPM CLEAN SOURCE |
| CONTROLS: | CONTROLLER: | (OPTIONAL) NEMA 4X W/ TOUCHPAD, POLYMER RATIO, REMOTE START/STOP, POLYMER PUMP READOUT, WATER RATIO, PRIMARY AND SECONDARY FLOW READOUTS, REMOTE SETPOINT AND DOSING CONTROL, AUTO CALIBRATION AND ALARMS |
| | LOW WATER: | (OPTIONAL) PISTON FLOW SENSOR WITH AUTO RESTART OR MANUAL RESET |
| | LOW POLYMER: | (OPTIONAL) OPTICAL SENSORS WITH ADJUSTABLE RANGE 0.15 – 2.0% CONCENTRATION |

ENGINEERING SPECIFICATIONS:

INC.

AnCAT Model 054D-108SD shall be provided to rapidly dilute, activate and feed emulsion, dispersion and solution polymers at 480 GPH of polymer solution at concentrations to 2%. The system shall contain a four step controlled energy hydraulic circuit which instantaneously dilutes and blends the polymer to it's most efficient state for use in the process. The unit shall be designed with full pressure-controlled, inline inversion capability and shall not be limited by a minimum retention time restriction. The polymer system shall be capable of providing a 15 – 20 PSI pressure boost and shall not rely on available inlet water pressure to discharge the polymer solution product. The system shall be modular in design and shall consist of a polymer injection module, booster module, premix manifold assembly, inlet water solenoid valve, primary and secondary inlet water flowmeter, primary and secondary flow circuits, mixing pressure regulator adjustable from 10 to 70 PSI, mixing circuit pressure gauge and inlet water throttling valve.



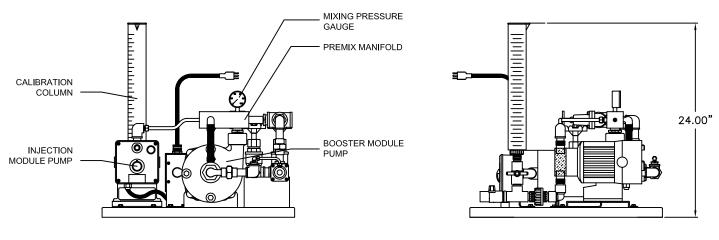
8910 W. 192nd STREET SUITE O MOKENA. ILLINOIS 60448 708.478.4777 08.02

PLAN & ELEVATION

AnCAT 05DSD-SERIES

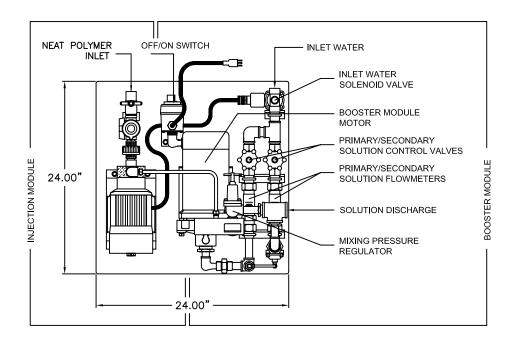
05DSD_DIM

(TYPICAL FOR ALL 054DSD AND 058SDS SYSTEMS)



FRONT VIEW

LEFT END VIEW



PLAN VIEW

NORCHEM INC.

ELECTRICAL SCHEMATIC

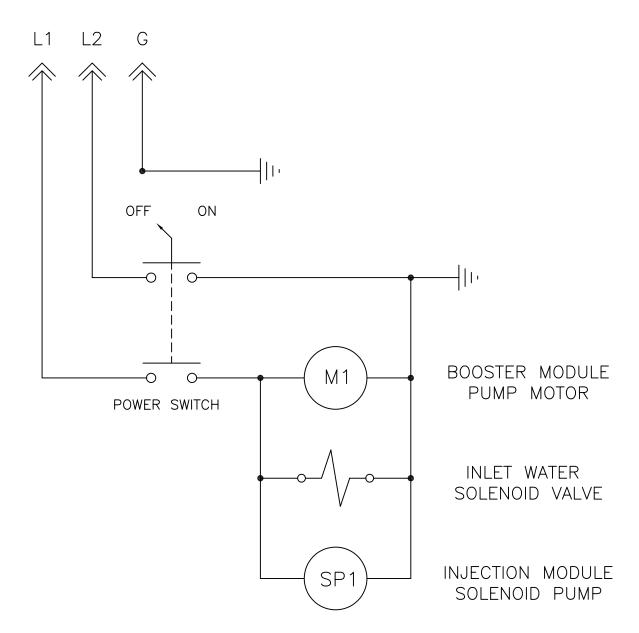
NORCHEM

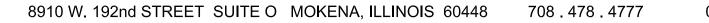
AnCAT 05DSD-SERIES

05DSD_ELE

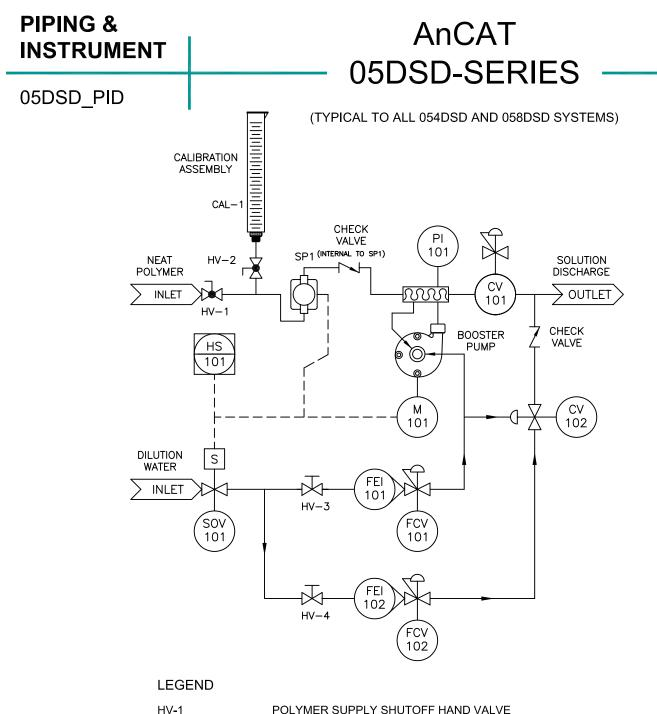
(TYPICAL TO ALL 054DSD AND 058DSD SYSTEMS)

INCOMING POWER 115 VAC/1 PH/60 HZ





INC.



| HV-1 | POLYMER SUPPLY SHUTOFF HAND VALVE |
|------------------|---|
| HV-2 | CALIBRATION ASSEMBLY ISOLATION HAND VALVE |
| HV-3 | PRIMARY DILUTION WATER THROTTLING VALVE |
| HV-4 | SECONDARY DILUTION WATER THROTTLING VALVE |
| CAL-1 | CALIBRATION CYLINDER |
| SP1 | INJECTION MODULE SOLENOID PUMP w/INTERNAL CEHCK VALVE |
| P I- 101 | MIXING PRESSURE GAUGE |
| M-101 | BOOSTER PUMP MOTOR |
| SOV-1 | DILUTION WATER INLET SOLENOID VALVE |
| CV-101 | MIXING PRESSURE CONTROL VALVE |
| CV-102 | SECONDARY DILUTION EQUAIZATION VALVE |
| FE I- 101 | PRIMARY DILUTION WATER INDICATING FLOW METER |
| FE I- 102 | SECONDARY DILUTION WATER INDICATING FLOWMETER |
| FCV-101 | PRIMARY DILUTION FLOW CONTROL REGULATOR |
| FCV-102 | SECONDARY DILUTION FLOW CONTROL REGULATOR |
| HS-101 | OFF/ON SWITCH |

NORCHEM INC.