AnCAT® 054D-24

The **NORCHEM AnCAT Model 054D-24** automatic liquid polymer system is designed to process up to 1.0 GPH of a neat liquid polymer and deliver 0.5 to 4.0 GPM (30 to 240 GPH) of a nominal 0.1 to 2.0% aqueous polymer solution. The 054D-24 system is modular in design consisting of a liquid polymer injection module and booster module assembly.

AnCAT MODEL 054D-24 LIQUID POLYMER SYSTEM SPECIFICATIONS

FRAME: BASE: 18" W x 18" L x 24" H

CONSTRUCTION: 304SS BASE

INJECTION MODULE: PUMP: DIAPHRAGM-TYPE, HIGH VISCOSITY

DRIVE: ENCAPSULATED SOLENOID PULSE DRIVE

CAPACITY: NEAT POLYMER FLOWRATE 0.0 – 1.0 GPH (24 GPD)

BOOSTER MODULE: PUMP: CENTRIFUGAL-TYPE, CAST IRON, MODIFIED FOR POLYMERS

DRIVE: CLOSE-COUPLED

MOTOR: .75 HP, 3450 RPM, CONTINUOUS DUTY, ODP

DISCHARGE: 10 - 60 PSI 0.5 - 4.0 GPM

SOLUTION OUTPUT: PRIMARY FLOW: 0.5 – 4.0 GPM (240 GPH)

SECONDARY FLOW: NONE

TOTAL FLOW: 0.5 – 4.0 GPM (240 GPH)

CONCENTRATION: SOLUTION: PRIMARY 0.2 – 2.0% VOLUME ON VOLUME

TOTAL 0.2 – 2.0% VOLUME ON VOLUME

UTILITIES: ELECTRICAL: 120/1/60 20 AMPS

WATER: 40 – 100 PSI 25 GPM CLEAN SOURCE

CONTROLS: CONTROLLER: (OPTIONAL) NEMA 4X W/ TOUCHPAD, POLYMER RATIO, REMOTE

START/STOP, POLYMER PUMP READOUT, WATER RATIO, PRIMARY AND SECONDARY FLOW READOUTS, REMOTE SETPOINT AND DOSING CONTROL, AUTO CALIBRATION AND

ALARMS

LOW WATER: (OPTIONAL) FLOW SENSOR WITH AUTO RESTART OR MANUAL

RESET

LOW POLYMER: (OPTIONAL) OPTICAL SENSORS WITH ADJUSTABLE RANGE

0.15 - 2.0% CONCENTRATION

ENGINEERING SPECIFICATIONS:

AnCAT Model 054D-24 shall be provided to rapidly dilute, activate and feed emulsion, dispersion and solution polymers at 240 GPH of polymer solution at concentrations to 2%. The system shall contain a four step controlled energy hydraulic circuit which instantaneously dilutes and blends the polymer to it's most efficient state for use in the process. The unit shall be designed with full pressure-controlled, inline inversion capability and shall not be limited by a minimum retention time restriction. The polymer system shall be capable of providing a 15 – 20 PSI pressure boost and shall not rely on available inlet water pressure to discharge the polymer solution product. The system shall be modular in design and shall consist of a polymer injection module, booster module, premix manifold assembly, inlet water solenoid valve, primary and secondary inlet water flowmeter, primary and secondary inlet water flow controllers, proportioning pressure regulator to balance primary and secondary flow circuits, mixing pressure regulator adjustable from 10 to 70 PSI, mixing circuit pressure gauge and inlet water throttling valve.

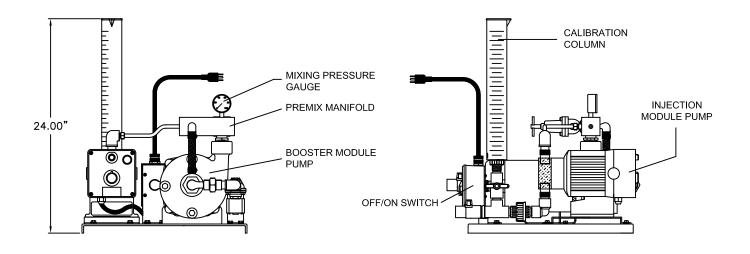
NORCHEM

PLAN & ELEVATION

AnCAT 05D-SERIES

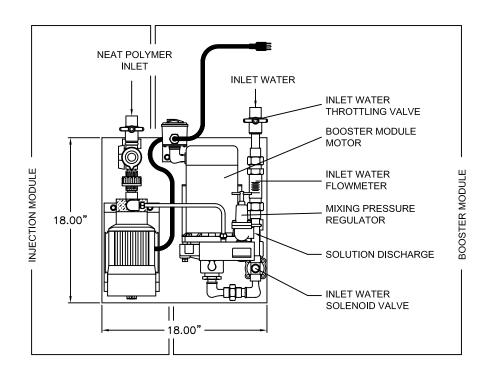
05D_DIM

(TYPICAL FOR ALL 054D AND 058D SYSTEMS)



FRONT VIEW

LEFT END VIEW



PLAN VIEW

NORCHEM

INC.

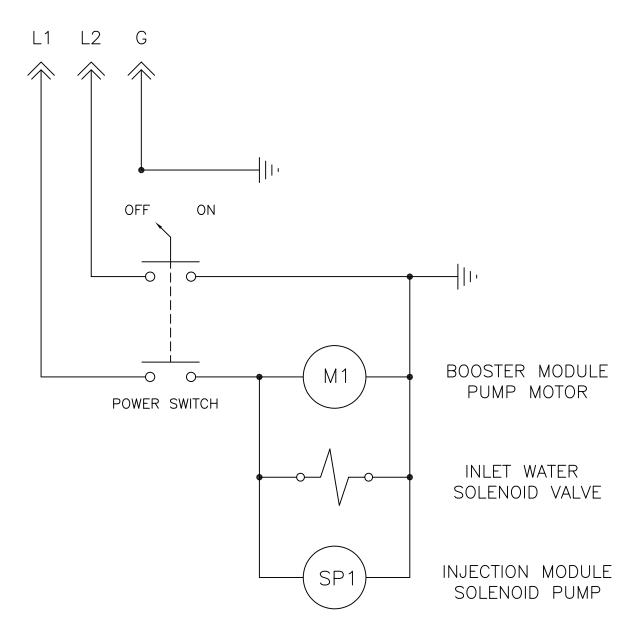
ELECTRICAL SCHEMATIC

AnCAT 05D-SERIES

05D_ELE

(TYPICAL TO ALL 054D AND 058D SERIES SYSTEMS)

INCOMING POWER 115 VAC/1 PH/60 HZ



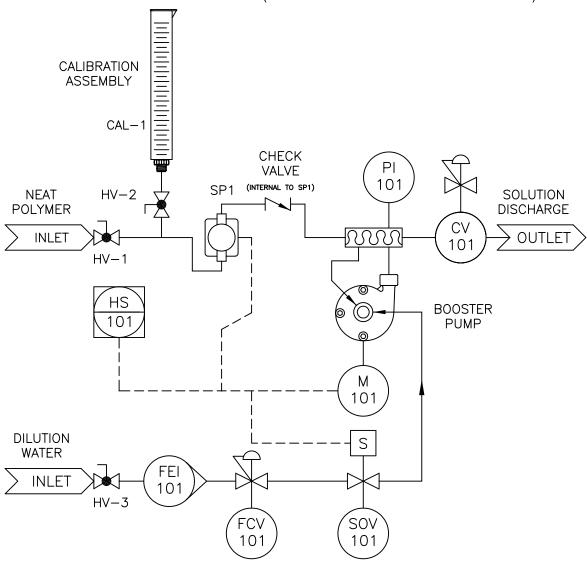
NORCHEM

PIPING & INSTRUMENT

AnCAT 05D-SERIES

05D_PID

(TYPICAL TO ALL 054D AND 058D SYSTEMS)



LEGEND

HV-1	POLYMER SUPPLY SHUTOFF HAND VALVE
HV-2	CALIBRATION ASSEMBLY ISOLATION HAND VALVE
HV-3	INLET WATER THROTTLING VALVE
CAL-1	CALIBRATION CYLINDER
PI-101	MIXING PRESSURE GAUGE
SP1	INJECTION MODULE SOLENOID PUMP w/INTERNAL CHECK VALVE
M-101	BOOSTER PUMP MOTOR
SOV-1	DILUTION WATER INLET SOLENOID VALVE
CV-101	MIXING PRESSURE CONTROL VALVE
FEI-101	DILUTION WATER INDICATING FLOW METER
FCV-101	DILUTION WATER FLOW CONTROL REGULATOR
HS-101	OFF/ON SWITCH

NORCHEM

INC.